



International Hydrographic Organization

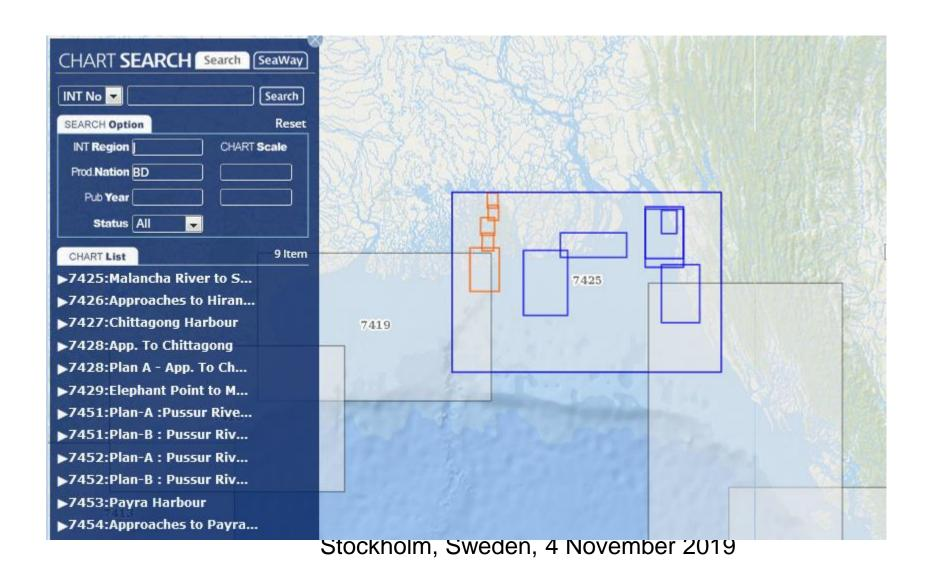
Allocation of Production Responsibilities

Producer Nation	INT Charts Allocated	INT Charts Produced	%	Charts Pending
Bangladesh	09	09	100	00
Egypt	03	03	100	00
France	05	05	100	00
India	80	80	100	00
UK	77	72	93	05



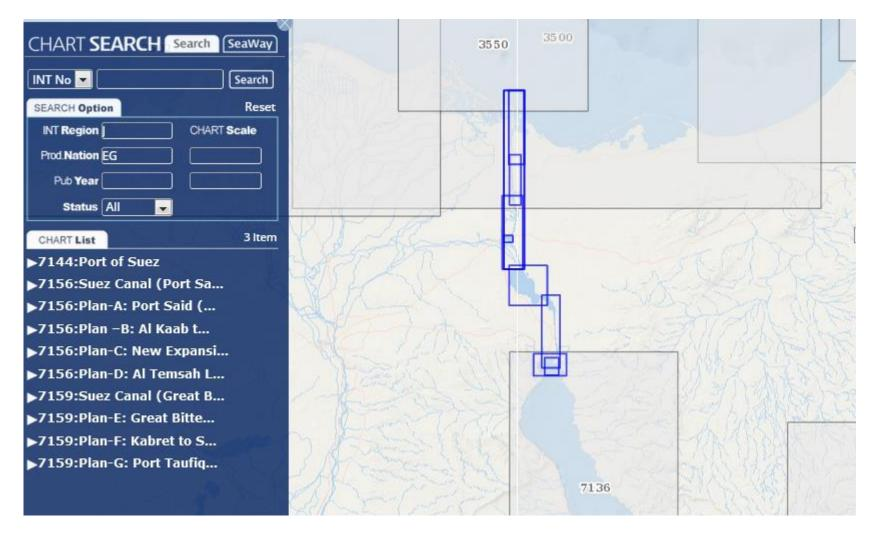
International Hydrographic Organization

Allocation of Production Responsibilities - BANGLADESH





Allocation of Production Responsibilities - EGYPT

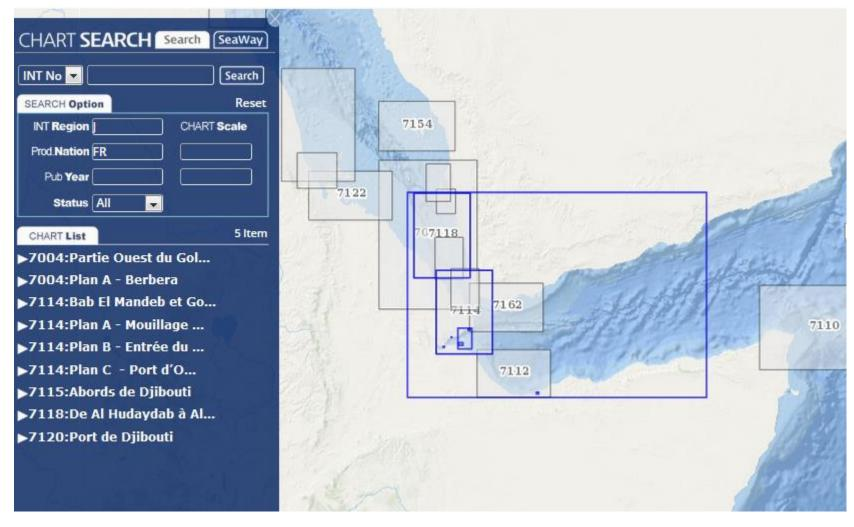


NCWG-5, Workshop for Charting Regions, Stockholm, Sweden, 4 November 2019



International Hydrographic Organization

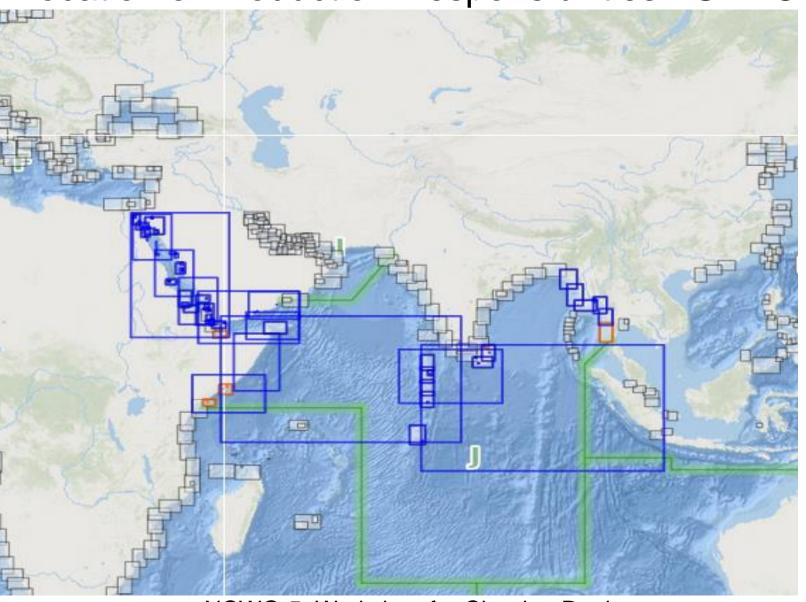
Allocation of Production Responsibilities - FRANCE



NCWG-5, Workshop for Charting Regions, Stockholm, Sweden, 4 November 2019



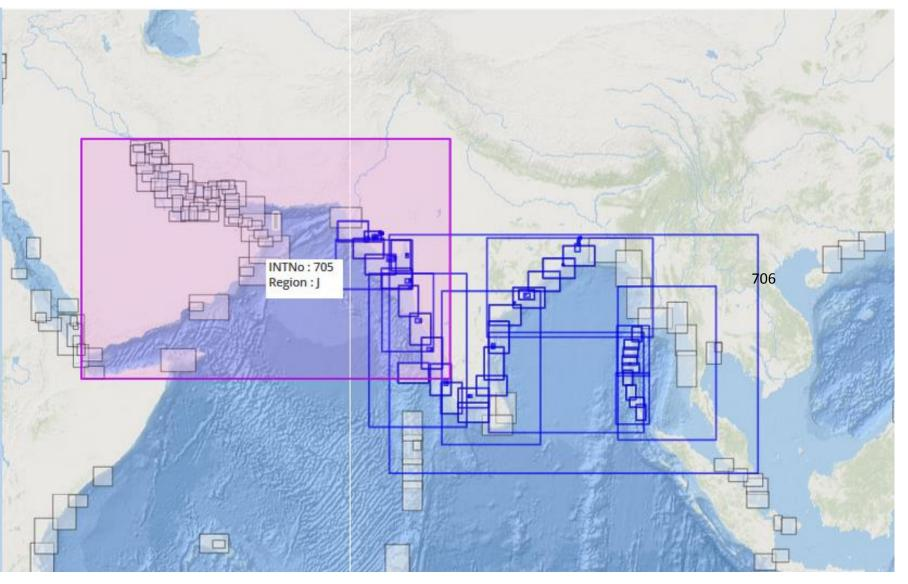
Allocation of Production Responsibilities - UKHO



NCWG-5, Workshop for Charting Regions, Stockholm, Sweden, 4 November 2019



Allocation of Production Responsibilities - INDIA



NCWG-5, Workshop for Charting Regions, Stockholm, Sweden, 4 November 2019



INT CHART SCHEMING AND MAINTENANCE

- 174 INT Charts are schemed in the NIOHC Region.
- Member States are encouraged to produce/update their allocated INT charts with data currency.
- INT Chart schemes are under continuous review for providing better coverage in the NIOHC region.
- New INT schemes from the MS in the Region have been scrutinized / reviewed in compliance with S4 and S11 Part'A' guidelines.



INT CHART MONITORING

Monitoring of INT charts in the region has been carried out in compliance with S11 Part A para 3.14 as below:

- 3.14 Monitoring of INT Charts.
- 3.14.1 The following procedure is to be implemented by the Regional INT Chart Coordinators (or the ICCWG):
- a. New INT Chart Producer Nations are to provide the first edition of any INT chart to the relevant Regional INT Chart Coordinator (or ICCWG) for review as soon as convenient during the production cycle;
- b. INT Chart Coordinators/ICCWGs are to:

Manage the review of any first edition INT chart produced by a new INT Chart Producer Nation to verify its compliance with the IHO standards; and

Provide feedback to the Producer Nation and report results to the next RHC meeting.

- This review can be supported using the *basic quality assurance check-list for review of INT charts*
- available in Annex II;

NCWG-5, Workshop for Charting Regions, Stockholm, Sweden, 4 November 2019



EXISTANCE OF ICCWG

- ICCWG meetings are conducted every year i.e., one day before the NIOHC meeting.
- INT chart issues are discussed during the NICCWG meeting.
- INT Chart scheme of the region is reviewed every year during the NIOHC meeting.
- Issues related overlap between ENC cells of same usage band produced by the adjoining countries have been addressed through correspondence and also discussed during the NICCWG meeting every year.



FUTURE OF INT CHARTS?

- Minimizing the production of paper nautical chart
- Drop down in Paper Chart sales
- Production of paper chart from ENC
- ENC cell based scheming